

# Eye Communication Booklet



### Ophthalmology Department New QEII Hospital

© Produced in house by the Department of Clinical Photography 2017

### Contents

Welcome	1
Do you have a Purple Folder and glasses?	2
Vision testing	3 - 4
Seeing the doctor	5
Testing Intraocular pressure	6
Eye drops	7
Waiting	8
Slit-Lamp examination	9 - 10
Optometry examination	11
Orthoptic examination	12
Ophthalmic Imaging	13 - 14
Leaflets	15

Prescription	16
Departing / end of appointment	17 - 18



Welcome to The New QEII Eye Clinic. Please tell the Receptionist your name.

1

### **Do you have a Purple Folder and glasses?**



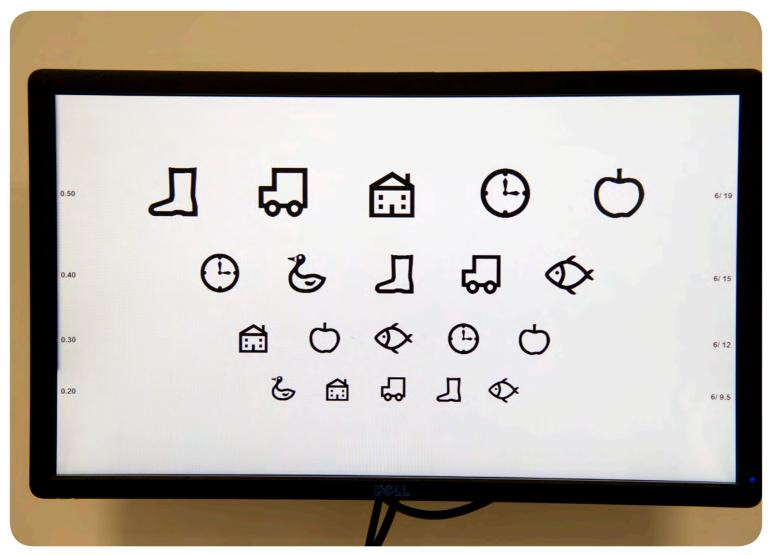
### Do you have a Purple Folder?





# Do you have any Glasses?

### **Vision testing**



#### Can you say or sign names of pictures?





#### Can you say or sign letters?





The nurse will cover one of your eyes to test your vision



#### Seeing the doctor



Please sit and wait.



### The doctor will call your name and talk to you about your eyes.

#### **Testing Intraocular pressure**



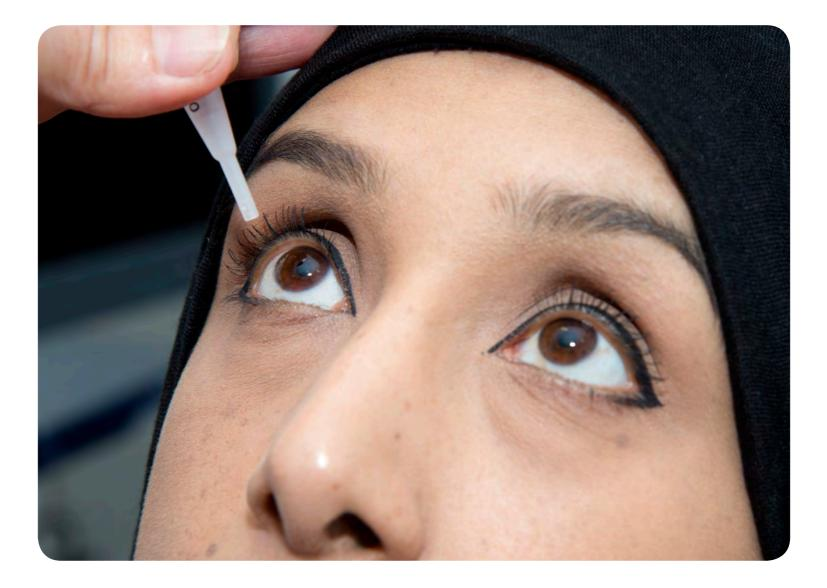
The doctor will ask you to look straight ahead. Please sit still. Some machines blow a puff of air into your eye or touch your eye gently. It feels strange, but this test needs to be done.



### Eye drops



### These are the eye drops.



### The doctor may ask to put drops in your eyes. The drops will make you blink.

### Waiting




The eye drops will take about 20 minutes to work



#### Please sit and wait.

#### **Slit-Lamp examination**



## The doctor will ask you to come into their room again.



### The doctor will ask you to sit at a special machine, like this. You will see a bright light.





### The doctor may touch your eye lid.



#### **Optometry examination**



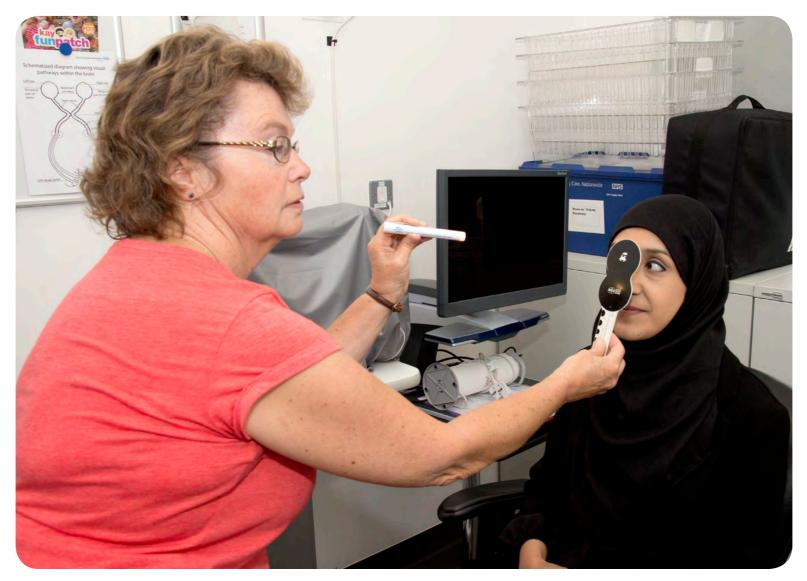
## The optometrist will place special glasses on your face.





### The optometrist will use a bright light to look at your eye.

#### **Orthoptic examination**



### The orthoptist will ask you to look at the light or an object.



### The orthoptist may ask you to look through a special window bar.

### **Ophthalmic Imaging**




The doctor may ask you to sit at this special camera.



#### The doctor will ask you to place your chin on a shelf. You will need to keep your head still for a short while.





You will see a blue light.



### Leaflets



### Please ask for an information leaflet on your condition.






#### Please ask for comments leaflet if needed.



#### **Prescription**



### The doctor may give you a prescription form for eye drops.



### Please give this prescription form to the hospital Pharmacy chemist.



### **Departing / end of appointment**



Please go to reception to say goodbye and ask for your next appointment.





Goodbye.

